REDEVELOPMENT of **CO.OP. HSG. SOCIETIES** (Guidelines Dtd. 03/01/2009 under section 79-A)

Shri Suresh Sahu,

fppt.com

WHY REDEVELOPMENT ?

fppt.com

Whether the Building has lived its Life?

2. Whether the building requires Extensive Structural Repairs?

Whether the society premises has enough Parking Space?

3.

4.

Play Area for children?

5. In heavy rain whether society plot
Submerges with Flooding Water?

6. Do you have Lifts? Or elders climb to 3rd or 4th floor?

Is it convenient to get a Patient down through staircase in Emergency?

7.

Whether the Existing Flat Area is enough for your Growing Family?

8.

9. Whether the available **Redevelopment Schemes** are beneficial?

10. Do you have Modern Facilities like...

a) High speed lifts with attractive lobby.
b) Wide staircases.
c) Children play area & Gardens.

10. Do you have Modern Facilities like...

a) Intercom.b) Security camera phone.c) Modern Toilets.



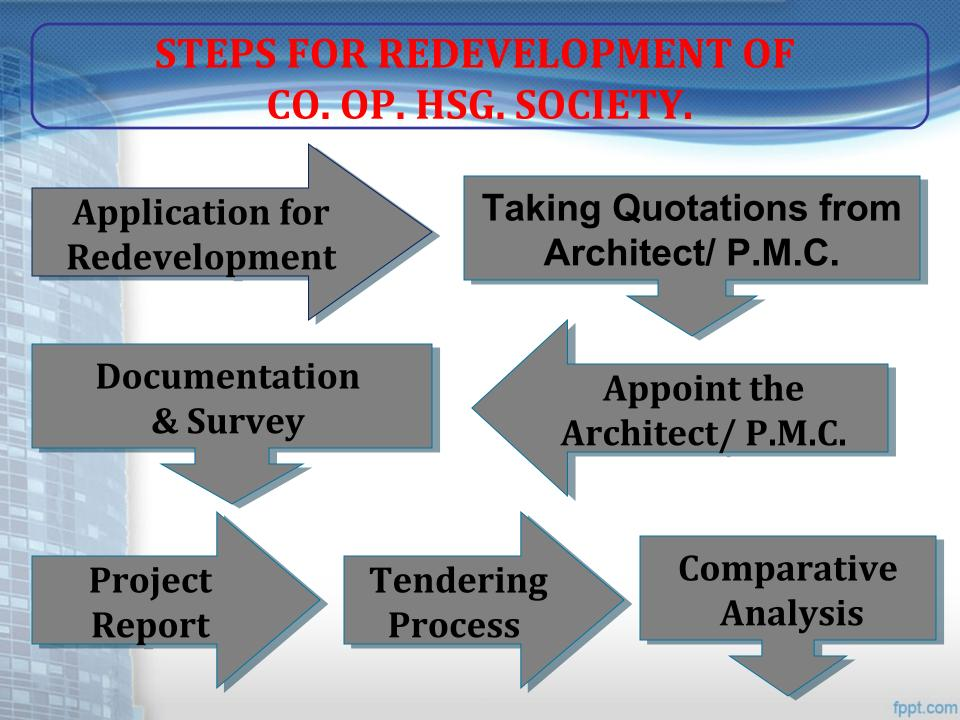
fppt.com

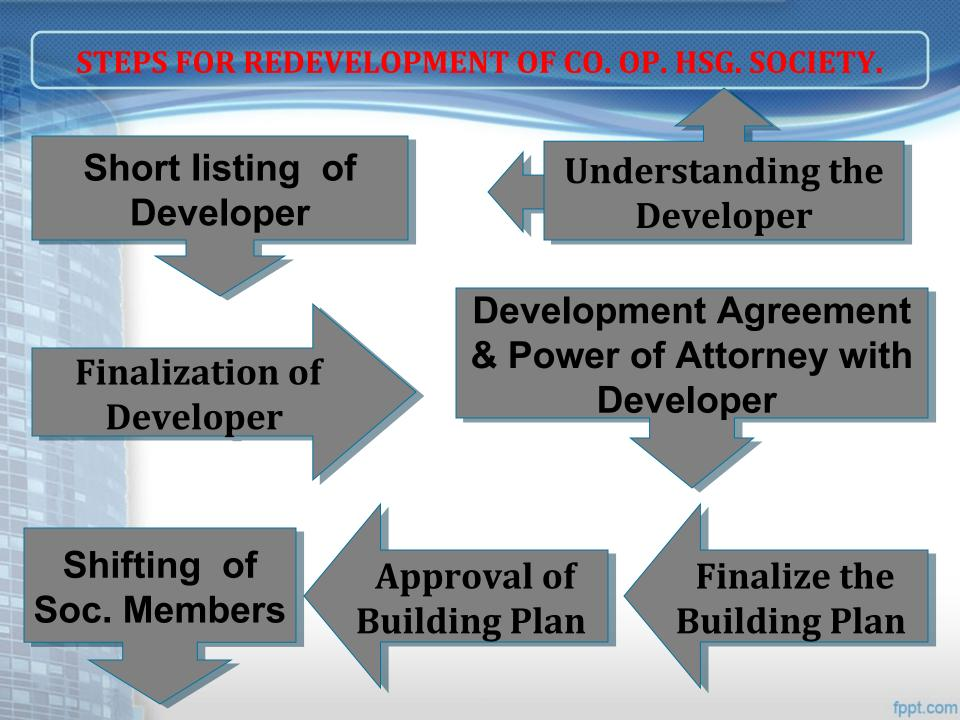
10. Do you have Modern Facilities like...

a) Fire fighting system.b) Uninterrupted water supply.c) Fitness center.

LINE OF ACTION OF

(As per the Guidelines of State Govt. of Maharashtra dtd. 3rd Jan. 2009)







a) Minimum 25 % of the Society **Members** should give an application to **Secretary of the** Managing **Committee to Discuss about the Redevelopment Process of Society Building.**

b) After receiving application, Managing **Committee will** take the decision within 8 days & shall arrange the Special General Body Meeting within **One Month from the date of application.**

c) The Notice of the Spl. Gen. Body Meeting should be given 14 days in advance to the Society Members.

d) Minimum Quorum for the Spl. Gen. Body Meeting shall be 75%.

e) After brain storming, the decision for the redevelopment will be taken by Min. Majority of 75%.

f) Finalize the Line of Action for the Redevelopment Process.

2. TAKING QUOTATION FROM PMC

The Managing **Committee will** get the Techno-**Commercial** offers from min. **5** Experienced, Registered **Architects / PMC.**

a)

3. APPOINTMENT OF ARCHITECT / PMC

a) Discuss about the Scope of Work of Architect / P.M.C.
b) After the Technical Scrutiny, finalize the Architect / PMC & give them the Appointment Letter.

4.DOCUMENTATION & SURVEY

a)

b)

C)

Procuring latest Documents and Records of Land and Building.

Checking status of Conveyance Deed & Title of the land. Deed & Title of the land.

Detailed Contour Survey of existing Plot boundary of the Soc. Land.

4. DOCUMENTATION & DOCUMENTATION & SURVEY

d) Understand the Existing Built up Area of each Flat.

> The Managing Committee will get the Structural Audit done about the structural condition of the building from reputed St. Engineering Firm.

e)

a) Scrutiny of
Approved Plans
& Existing
Status of the
building.

b) Study the Available Schemes for redevelopment. Incentive / MHADA etc.

c) Preparation of detailed Area
 Statement as per byelaws of Local
 Authorities

d) Preparation of
Project Report to
check the Potential
& Techno Commercial
Feasibility of
Project Report

d) The Project report will be **Circulated** to all the Soc. Members & their Suggestions are invited 8 days in advance of the Spl. Gen. Body Meeting

e) These suggestions are Sent to the PMC for his guidance 7 days in advance of the Spl.
Gen. Body Meeting.

f) After detailed
discussion, Accepted
Suggestions will be
incorporated in the Project
Report.

g) The modified
project report will be
Approved by the
Majority in the Spl.
Gen. Body Meeting.

h) The PMC will be requested to prepare a Tender document as per Approved
Terms & Conditions.

a) Understanding the Requirements from Society Members and Real Estate Market Trend.

b) The Tender Document is prepared by keeping either Required Carpet Area or Corpus Fund Constant as Basic Condition.

 c) The Tender Notice will be Published in Reputed News Papers. The Soc.
 Members may ask known reputed developers to participate in Tendering process.

 d) The Tender document will be released from the office of PMC & will be
 submitted in the Society office in a
 given time period.

The Tender Document will consist of Tender Notice, Area Statement, Methodology, Terms & Conditions, List of

e)

Amenities, Property Documents, Existing Survey Documents, Existing Survey Drawings & Photographs of Plot & Building.

 f) The Tender document will be Approved in Spl. Gen.
 Body Meeting by the majority.

> g) All the Tenders should be Opened by the Members of Managing Committee in the presence of the Soc. Members, Architect / PMC & representative of developers.

 h) After Opening the offers received from Developers, the Secretary will make the List of Received Tenders & will display on Society's Notice Board.

7. COMPARATIVE ANALYSIS

All the received offers will be Handed a) **Over** to the PMC for his assessment. b) The PMC will prepare **Techno-Commercial Comparative Analysis &** will submit to the **Managing Committee to** circulate the same to all the Soc. Members.

8. UNDERSTANDING THE DEVELOPER

a) Technical and Commercial Discussions with Developers are carried out during the joint meeting.

b) All the information & Clarifications are sought from developers Regarding their Capability & Credibility.

8. UNDERSTANDING THE DEVELOPER

c) The Developers will be asked to submit Further Details in sealed Envelope which are not properly submitted by them in the Tender Offers.

d) Final Techno-Commercial Comparative Analysis is prepared in regards with revised offers received from Developers.

9. SHORT LISTING OF DEVELOPER

a)

Site Visits shall be done to check the quality & construction management of probable shortlisted Developers. b) Taking into consideration capability, credibility & commercial offer, Minimum 5 **Developers** are shortlisted.

9. SHORT LISTING OF DEVELOPER

c)The draft of Terms & Conditions of Development Agreement & Power of Attorney will be discussed & Approved by the Spl. Gen. Body Meeting.

a) In the said Spl. Gen. Body **Meeting**, Architect / PMC will **Explain** the **Comparative Analysis** offers submitted by 5 shortlisted developers.

b)Application should be sent to the office of Deputy Registrar of Co. Op. Hsg. Soc. well in advance to be present for the Spl. General Body Meeting, which will be recorded In the Video Camera.

c)Minimum Quorum for the Spl. Gen. Body Meeting shall be 75%.

d) Shortlisted 5 developers will make Presentation of their Commercial Offer one after another.

e) Taking all the points of Final
Comparative Analysis
into account one
Developer is Approved
or Finalized with

min. 75 % of Majority.

The Written Consent from finalized developer is received.

g) The Deputy **Registrar of Co. Op.** Hsg. Soc. will furnish his No **Objection Certificate & will** endorse the decision taken by the Spl. Gen. Body **Meeting subject to compliance of authorized procedure** to finalize the **Developer**.

11. DEVELOPMENT AGREEMENT & POWER OF ATTORNEY

a)

As per Approved Terms & Conditions, the Legal Advisor will prepare the Draft of Development Agreement &

> Power of Attorney in consultation with the Soc. Architect/ PMC.

11. DEVELOPMENT AGREEMENT & POWER OF ATTORNEY

b)

C)

The said draft is discussed, modified & mutually Agreed by the Developer.

The Spl. General Body will Approve the Draft of Development Agreement & Power of Attorney and will Nominate min. 3 Committee Members to enter into Development Agreement, P.O.A. & Individual Agreement on behalf of the Society.

11. DEVELOPMENT AGREEMENT & POWER OF ATTORNEY

d) Development Agrement should be Signed & Registered within One Month from

the date of finalization of Developer.

12. FINALIZATION OF THE PLANS

a) Architect will suggest in consultation with the Developer various options in planning so as to have Suitable Design from Society's Point of View.
b) The Spl. Gen.
Body of the Soc.
Will discuss, modify

& Approve the Final Plans & Elevations of the Proposed Society Building.

13. SUBMISSION AND APPROVAL OF DRAWINGS

a) The Developer's Architect will procure the Relevant NOC's and Prepare the Municipal Drawings.

b) The Developer will purchase the Additional
TDR from BMC & from
open Market to utilize on
the Society plot.

13. SUBMISSION AND APPROVAL OF DRAWINGS

c) The Architect will
Submit the Plans for
Approval to Local
Competent Authorities

like Municipal Corporation or MHADA.

13. SUBMISSION AND APPROVAL OF DRAWINGS

d) The Developer will Pay the necessary
Development Charges, Fees, Deposits etc.
to the various Local Competent
Authorities.

e) The respective Authorities will give their Approval & will issue IOD & Commencement Certificate.

14. SHIFTING OF SOCIETY MEMBERS

a) The Spl. Gen. Body of the Soc. Will Approve the Allotment of the Flat to each Society Member as per mutually agreed allotment system.

b) The Individual Flat Agreement is signed & registered between Developer & Individual flat owner.

14. SHIFTING OF SOCIETY MEMBERS

c) The Developer will issue Cheques in advanced towards
 Rent, Deposit,
 Brokerage & Shifting.

d) The Society Members will Shift to Temporary Alternate Accommodation and will vacate the existing premises.

14. SHIFTING OF SOCIETY MEMBERS

e) The Soc. Members may remove movable fittings, fixtures & furniture made by them.

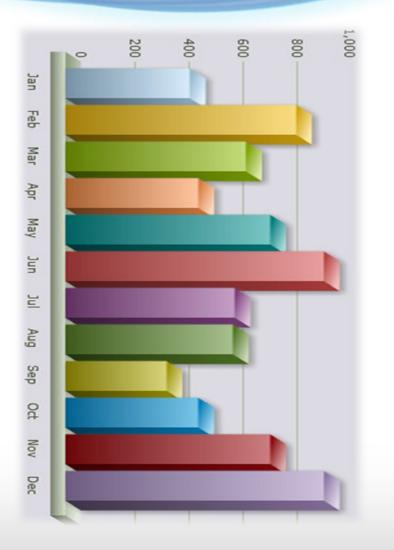
f) After shifting of Members, the possession of the Soc. Premises will be Handed Over to the Developer.

g) After shifting of Members, existing building will be Demolished.

a) The PMC, Soc.
Committee & Developer
will work out the
Action Plan for
Construction Activity
towards

 Setting up of Labour Camp.
 Storage of Building Materials.

Prevention of Nuisance to adjoining **Buildings.** Setting up temporary Society & Site Office. Soil Investigation. Schedule of construction activity(Bar Chart) etc.



a) The Developer will also prepare & submit the **Action** Plan regarding **Security**, Health & Insurance **Policy** as per terms of Agreement.

b) Architect will advise on the Quality Tests required to be done during the progress of construction work.

c) Architect & Structural Consultant will make Periodic Supervision to Check the Progress & Quality of the construction work.

16. SUPERVISION & QUALITY CONTROL

a) After completion of the plinth, the PMC will procure further Commencement Certificate till completion of the construction work from Municipal Corporation.

17.ENSURING REGULAR QUALITY CONTROL MEASURES SUCH AS NDT TESTING

NDT Machines

Corrosion Analyzing Instrument





Ultra Pulse Velocity (UPV) Test



Rebound Hammer



Core Cutting Machine





NDT Machines



Bar Locator And Cover Depth Meter



Resistivity Meter



Ultra Sonic Thickness Gauge



18. OCCUPATION CERTIFICATE

After completion of **a**) total Construction work, the Developer's **Architect will procure Necessary Permissions from** various Authorities & **Occupation Certificate** from Municipal **Corporation.**

19. JOINT INSPECTION

a) After receipt of **Occupation Certificate the Architect & Developer will** procure the **Necessary Water Supply, Drainage & Electrical Connections.**

20. JOINT INSPECTION

b)

The Developer will arrange the Joint Inspection with representatives of Developer, PMC & respective flat owner for Checking the Completion & Quality Certification of Internal finishes of every flat.



21. HANDING OVER OF FLATS

a)

b)

After satisfactory Certification, the respective new flats are Handed Over by Developer to respective flat owners, on ownership basis.

All the flat owners **Shift** to their flats in newly constructed building.



22. HANDING OVER OF FLATS

C)

d)

Subsequently the Developer will Hand Over the Possession of Sale Flats to the respective new owners.

The sale flat purchasers are accepted as New Members in the Existing Regd. Society.

THANK YOU