

H Dave & Co.
CHARTERED ACCOUNTANT

For WIRC-ICAL

GST on Exports?

Export of Goods & Services

Movement of Goods out of India- Sec 2(5) of IGST Act

For Services- Sec 2(6) of IGST Act

- Supplier in India
- Recipient outside India
- POS -outside India
 - Payment in Con F.C

IS GST APPLICABLE

 \square NO

1)Destination Based Principle- Neutrality in International Trade- "ZERO RATED"- Pt-1.8-Int' VAT/GST Guidelines-OECD

2) Is Valid for all the VAT Based Law In India

Legally set RIGHT?

GST REFUND arises U.S. 54

Cumulative ITC arising out of exports

Excessive Payments of Taxes Out of Mistake

ITC Accumulated due to NIL or exempted o/p

Excessive Payments of Taxes Out of Mistake

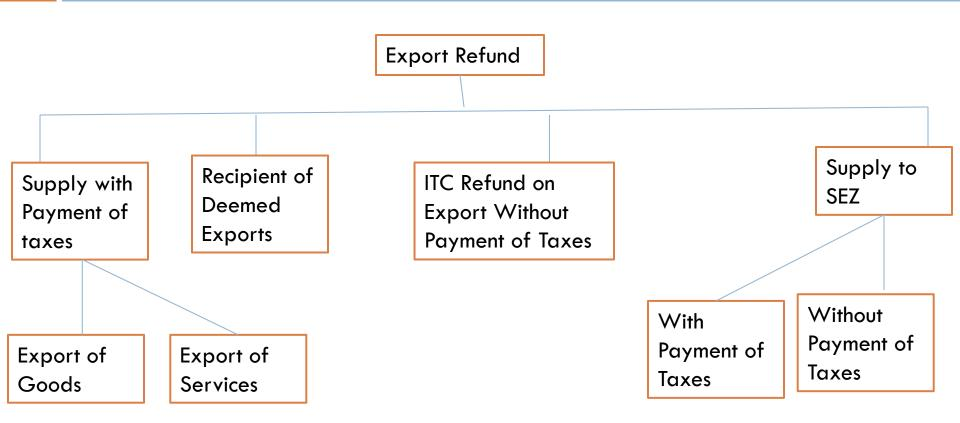
Refund arising out of appeal/ Investigation

Excessive Payments of Taxes Out of Mistake

Refunds due to Inadvertent Tax Structure

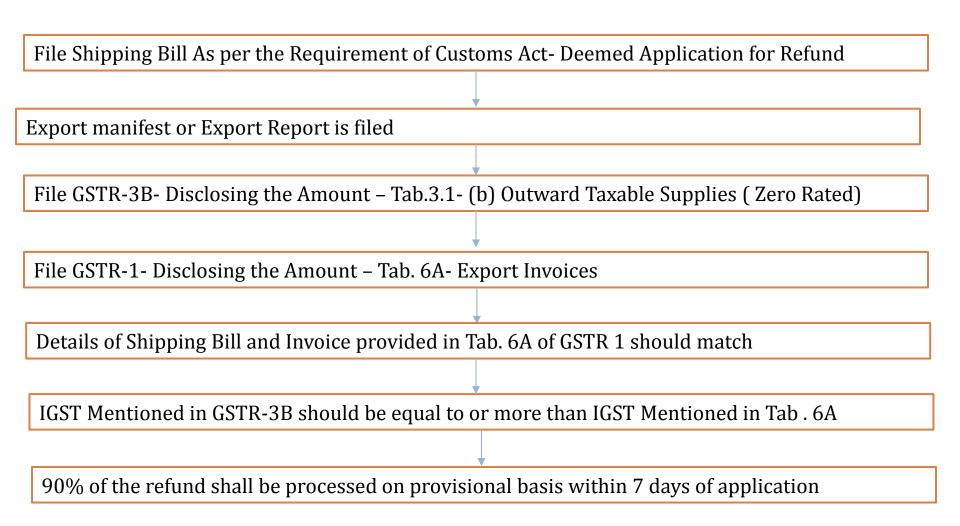
Refunds of Taxes Paid on Exports or SEZ Supply

Refund on EXPORTS



Export of Goods with the Payment of IGST

Procedure for-Refund on Export of Good (With Tax)



Step- 1- Login GST Portal

Step- 2- Go to Services- Returns- returns Dashboard



Step- 3- Select the Month for which you want to file Tab 6A of GSTR-1 & Click on Search



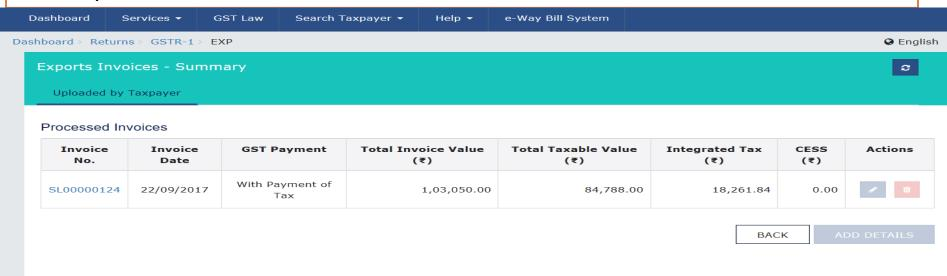
Step- 4- Add the details of Export Invoices



Step- 5- Add the details as in this Page

						 Indicates Mandator
oice No. •	- In	voice Date*		Port	Code	Tildicates Mandator
.00000124		22/09/2017		m	code	
-: p:!! N- /p:!! .			Date/Bill of Export Date Total Invoice Value (₹)			/=>•
pping Bill No./Bill	or export No.	ipping bill Date/B			,03,050.00	(()
					,,,,	
ply Type ter-State		T Payment • With Payment of 1	Fav	_		
.c. Julie		The stayment of				
n Details Rate	Taxable Value (₹)*			Amoun	t of Tax	
	Taxable Value (₹)*		Integrated Tax		t of Tax	CESS (₹)
	Taxable Value (₹)*		Integrated Tax		t of Tax	CESS (₹)
Rate	Taxable Value (₹) •		Integrated Tax		t of Tax	CESS (₹)
Rate	Taxable Value (₹)*		Integrated Tax		t of Tax	CESS (₹)
0% 0.1%	Taxable Value (₹)*		Integrated Tax		t of Tax	CESS (₹)
0% 0.1% 0.25%	Taxable Value (₹)*		Integrated Tax		t of Tax	CESS (₹)
0% 0.1% 0.25% 3%	Taxable Value (₹)*		Integrated Tax		t of Tax	CESS (₹)
0% 0.1% 0.25% 3% 5%		i,788.00	Integrated Tax			CESS (₹)

Step- 7- The saved invoice reflect under the "Processed Invoice"- You can edit it delete as the case may be.



Step- 8- File the GSTR-1

Track Your Invoice- ICEGATE

Step- 1- login- Services < Refunds < Track Status of Invoice Data with ICEGATE Dashboard Services ▼ **GST Law** Search Taxpayer ▼ Help ▼ e-Way Bill System Registration Ledgers Returns **Payments User Services** Refunds Application for Refund My Saved/Submitted Applications Track Application Status Track status of invoice data to be shared with ICEGATE 27AAHPM154 View Profile You can navigate to your chosen page through navigation panel given below RETURN DASHBOARD > CREATE CHALLAN > VIEW NOTICE(S) AND ORDER(S) > Qu Check Cash Ba Liability ledger Else Go to >> CONTINUE TO DASHBOARD > Credit ledger

Track Your Invoice- ICEGATE

Step- 2-Incorporate the F.Y. & Month for which you need to Track the data

Track status of invoice data to be shared with ICEGATE				
Financial Year •		Month *		
2017-18	~	September		
SEARCH				

Step- 3-Search Results shall be provided

Search Result based on Financial Year: 2017-18 & Month: MARCH

Details not transmitted to ICEGATE - IGST paid under Table 3.1(b) of GSTR 3B is less than refund claimed:

IGST amount submitted under Table 3.1(b) (zero rated supplies) of GSTR 3B is less than the total IGST amount under Table 6A, and 6B (SEZ Invoices), of GSTR -1. Please note that the GST System considers a tolerance of Rs.100. Data is not transmitted if the difference is greater than Rs.100.

Search Result based on Financial Year: 2017-18 & Month: MARCH

Return data is yet to be Processed:

Data for the given return period is yet to be processed by the GST System.

The data shall be processed and sent to ICEGATE shortly.

Export of Services with the Payment of IGST

Procedure for-Refund on Export of Service (With Tax)

File GSTR-3B- Disclosing the Amount – Tab.3.1- (b) Outward Taxable Supplies (Zero Rated)

File GSTR-1- Disclosing the Amount – Tab. 6A- Export Invoices

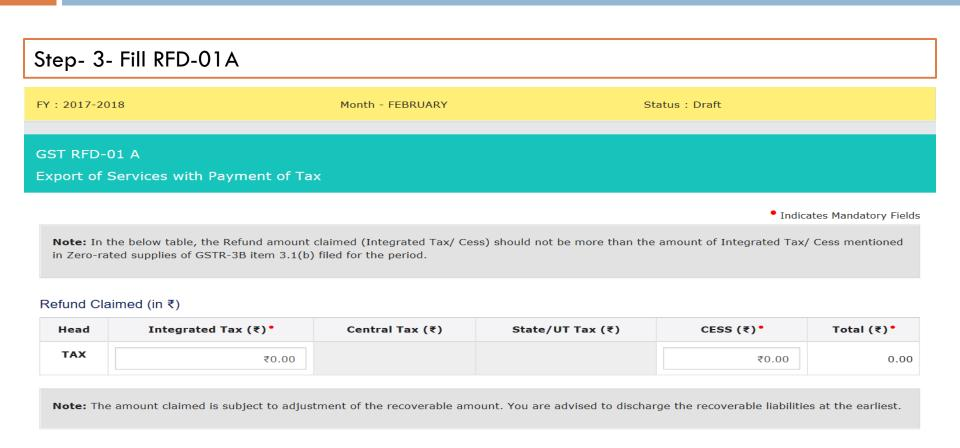
IGST Mentioned in GSTR-3B should be equal to or more than IGST Mentioned in Tab . 6A along with the Taxable Value amount

File RFD-01A through the Common Portal

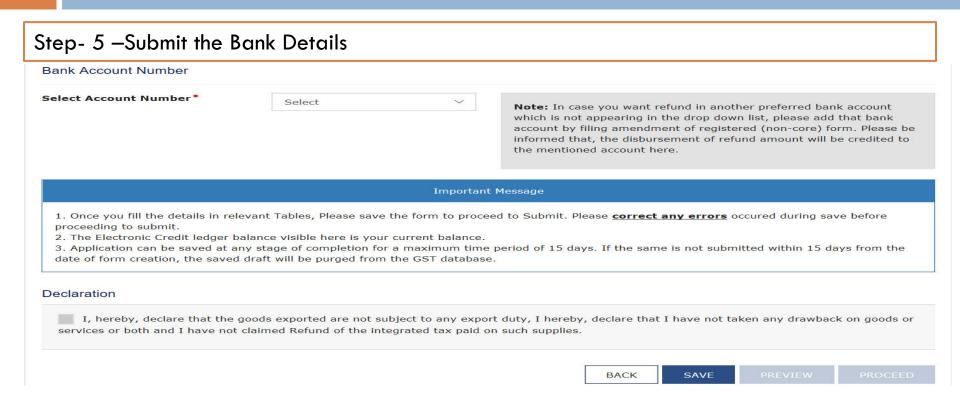
Obtain the Acknowledgement in FORM-GST-RFD-02 specifying the ARN as generated on the common portal

Submit the Acknowledgement along with the requisite documents to your Jurisdictional Officer for the further processessing of the Refund- Manually

Step- 1- Login to GST Common Portal Step- 2- Under Refund Tab>Select "Application for Refund" Select the Refund type: C Indicates Mandatory Fields Refund of Excess Balance in Electronic Cash Ledger Refund of ITC on Export of Goods & Services without Payment of Integrated Tax On account of supplies made to SEZ unit/ SEZ developer (without payment of tax) Refund on account of ITC accumulated due to Inverted Tax Structure Recipient of Deemed Exports Refund on account of Supplies to SEZ unit/ SEZ Developer (with payment of tax) Export of services with payment of tax **CREATE** Please select Tax period for which the application is to be filed: Tax Period 1 Please select post-registration month from the Month dropdown. Financial Year* Month * 2018-19 Select



Step- 4- Ensure to fill the correct data in matching with Details filed IN GSTR-3B & GSTR-1, Tab-6A



Step-6- Save- Preview- Proceed to file the same.

Step- 5 –Ack in FORM-GST-RFD-02 shall be generated- For Manual- ARN No is being generated & after filing the requisite details with the Officer- GST-RFD-02 is generated manually

FORM-GST-RFD-02 [See rules 90(1), 90(2) and 95(2)] Acknowledgment						
Your application for refund	l is hereby	acknowledged	against <applie< td=""><td>cation Refer</td><td>ence Number</td><td>-</td></applie<>	cation Refer	ence Number	-
Acknowledgement Number	-		=			
Date of Acknowledgement			=			
GSTIN/ UIN/ Temporary I	D, if appl	icable	=			
Applicant's Name			=			
Form No.			=			
Form Description			=			
Jurisdiction (tick appropria	ite)		=			
Centre State/		Union Territ	tory:			
Filed by	=					
		Refund Appl	lication Details			
Tax Period						
Date and Time of Filing						
Reason for Refund						
Amount of Refund Claimed:						
	Tax	Interest	Penalty	Fees	Others	Total
Central Tax						
State /UT tax						
Integrated Tax Cess						
		1	1			
Total						

Note 1: The status of the application can be viewed by entering ARN through <Refund> Track Application Status" on the GST System Portal.

Note 2: It is a system generated acknowledgement and does not require any signature.

Step- 6 –Visit to the Jurisdictional Officer- Depends on Jurisdiction in which you are registered & Mentioned in the acknowledgement, with Following documentary Evidence

- Physical Acknowledgement of Form GST-RFD-02, indicating the ARN no generated on the common portal
- Physical copy of Form GST-RFD-01, with self declaration
- Statement containing the number and date of invoices and relevant Bank relation certificates or Foreign Inward Remittance Certificate
- A declaration to the extent that taxpayer has not evaded taxes to the extent of Rs. 2.50 Lacs, under the GST in form of Tax Liability, Interest, penalty

Refund on Supply to SEZ (With Payment)

Procedure for-Refund on Supply to SEZ (With Tax)

File GSTR-3B- Disclosing the Amount – Tab.3.1- (b) Outward Taxable Supplies (Zero Rated)

File GSTR-1- Disclosing the Amount – Invoice details as specified in Tab 6B

File RFD-01A through the Common Portal

Obtain the Acknowledgement in FORM-GST-RFD-02 specifying the ARN as generated on the common portal

Submit the Acknowledgement along with the requisite documents to your Jurisdictional Officer for the further processessing of the Refund- Manually

Step- 1- Login to GST Common Portal

Step- 2- Under Refund Tab>Select "Application for Refund" Select the Refund type: 2 Indicates Mandatory Fields Refund of Excess Balance in Electronic Cash Ledger Refund of ITC on Export of Goods & Services without Payment of Integrated Tax On account of supplies made to SEZ unit/ SEZ developer (without payment of tax) Refund on account of ITC accumulated due to Inverted Tax Structure Recipient of Deemed Exports Refund on account of Supplies to SEZ unit/ SEZ Developer (with payment of tax) **CREATE** Export of services with payment of tax Please select Tax period for which the application is to be filed: Tax Period 1 Please select post-registration month from the Month dropdown. Financial Year* Month * 2017-18 February H Dave & Co.

Step- 3- Fill RFD-01A

Supplies made to SEZ unit/ SEZ Developer (with payment of tax)

Indicates Mandatory Fields


Note: In the below table, the Refund amount claimed (Integrated Tax/ Cess) should not be more than the amount of Integrated Tax/ Cess mentioned in Zero-rated supplies of GSTR-3B item 3.1(b) filed for the period.

Refund Claimed (in ₹)

Head	Integrated Tax (₹) •	Central Tax (₹)	State/UT Tax (₹)	CESS (₹)*	Total (₹) •
TAX	₹0.00			₹0.00	0.00

Note: The amount claimed is subject to adjustment of the recoverable amount. You are advised to discharge the recoverable liablities at the earliest.

Step- 4- Ensure to fill the correct data in matching with Details filed IN GSTR-3B & GSTR-1, Tab 4



Step-6- Save- Preview- Proceed to file the same.

Step- 5 –Ack in FORM-GST-RFD-02 shall be generated- For Manual- ARN No is being generated & after filing the requisite details with the Officer- GST-RFD-02 is generated manually

[See rules 90(1), 90(2) and 95(2)]						
		Ackn	owledgment			
Your application for refund	Your application for refund is hereby acknowledged against Application Reference Number>					
Acknowledgement Number	-		=			
Date of Acknowledgement			=			
GSTIN/ UIN/ Temporary I	D, if appli	cable	=			
Applicant's Name			=			
Form No.			=			
Form Description			=			
Jurisdiction (tick appropria	ite)		=			
Centre State/		Union Territo	ery:			
Filed by	=					
		Refund Appli	cation Details			
Tax Period						
Date and Time of Filing						
Reason for Refund	-					
L						
Amount of Refund Claimed:						
	Tax	Interest	Penalty	Fees	Others	Total
Central Tax						\vdash
State /UT tax						\vdash
Integrated Tax						
Cess						
Total						

Note 1: The status of the application can be viewed by entering ARN through <Refund> Track Application Status" on the GST System Portal.

Note 2: It is a system generated acknowledgement and does not require any signature.

Step- 6 —Visit to the Jurisdictional Officer- Depends on Jurisdiction in which you are registered & Mentioned in the acknowledgement, with Following documentary Evidence

- Physical Acknowledgement of Form GST-RFD-02, indicating the ARN no generated on the common portal
- Physical copy of Form GST-RFD-01A, with self declaration
- Statement containing the number and date of invoices duly endorsed by the SEZ
 Officer for supply of goods made to SEZ / In case of Services additionally there shall be requirement of proof of payment received from the SEZ Unit to the supplier
- Declaration to the effect that SEZ has not Availed ITC
- A declaration to the extent that taxpayer has not evaded taxes to the extent of Rs. 2.50 Lacs, under the GST in form of Tax Liability, Interest, penalty

ITC Refund on Export Without payment of IGST/ Refund on Supply to SEZ (Without Payment)

Procedure Flow

File GSTR-3B- Disclosing the Amount – Tab.3.1- (b) Outward Taxable Supplies (Zero Rated)

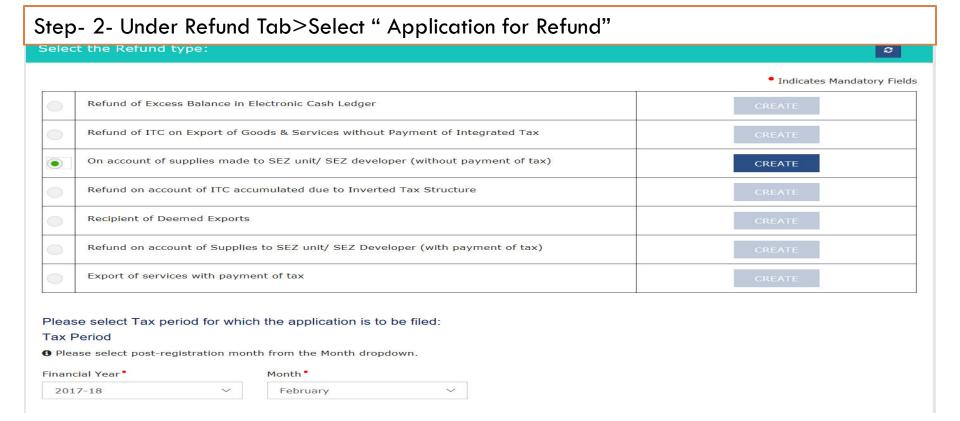
File GSTR-1- Disclosing the Amount – Invoice details as specified in Tab 6B./ Tab 6A of GSTR-1

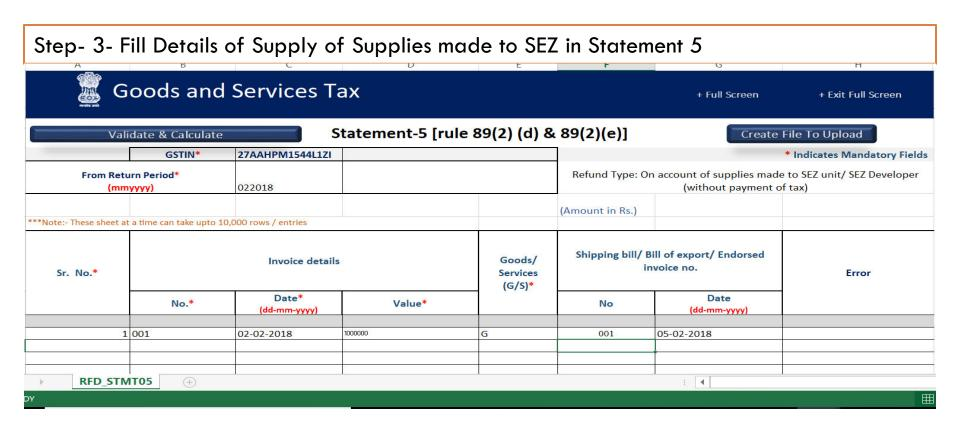
File RFD-01A through the Common Portal

Obtain the Acknowledgement in FORM-GST-RFD-02 specifying the ARN as generated on the common portal

Submit the Acknowledgement along with the requisite documents to your Jurisdictional Officer for the further processessing of the Refund- Manually

Step- 1- Login to GST Common Portal





Step- 4- Validate the Statement 5 & generate the .json file to uploaded

Step-5- Calculate the Adjusted Total Turnover

Adjusted Total Turnover=

T/o in State or UT (-)

Value of Exempted Supplies (Other than Zero Rated Supply)(-)

[T/o of supplies in respect of

- (a) (Deemed Exports-48/2017 Central Tax Rate)
- (b) (Intra State Supply to Merchant Exporter-40/2017 Central Tax Rate)
- (c) (Inter State Supply to Merchant Exporter-41/2017 Integrated Tax Rate)
- (d) (Exempt goods imported by EOU from Integrated Tax & Compensation Cess- 78/2017 Customs)
- (e) (Customs Exemption to exempt Integrated Tax & Cess on Imported Goods under EPCG Scheme- 79/2017 Customs)

Step-6- Calculate the Refund Amount

Computation of Refund to be claimed Statement-5A [rule 89(4)]

	Turnover of zero rated supply of goods and services (1) (₹) •	Adjusted total turnover (2) (₹)	Net input tax credit (3) (₹)*	Maximum refund amount to be claimed (4) ((1×3) ÷2) (₹)
Integrated Tax				
Central Tax			₹24,678.00	0.00
State/UT Tax	₹0.00	₹0.00		
CESS			₹0.00	0.00
Total	0.00	0.00	24,678.00	0.00

Refund Amount=

(T/o of Zero Rated supply of goods+ T/o of Zero Rated Supply of Services) X NET ITC Adjusted Total T/o

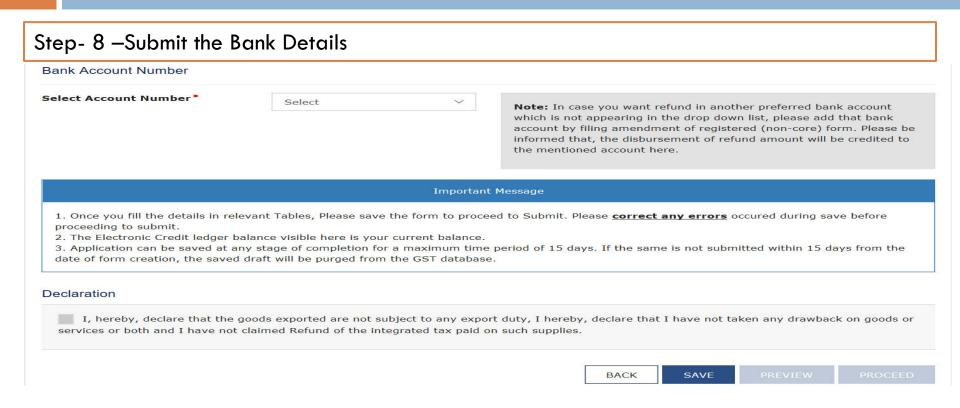
Refund Amt- Maximum refund that is admissible

Net ITC- ITC Availed on inputs and inputs services other than ITC availed for which refund is claimed under sub rules (4A) or (4B) or Both

Step-7- Amount Eligible

Amount eligible for Refund (in ₹)

	Balance in Electronic Credit ledger at the end of tax period for which refund is claimed(balance remaining after return for this period is filed) (1) (₹)	Balance in Electronic Credit ledger at the time of filing of refund application (2) (₹)	Refund to be Claimed (3) (₹) •
Integrated Tax	1,346.00	0.00	₹0.00
Central Tax	1,020.00	0.00	₹0.00
State/UT Tax	1,020.00	0.00	₹0.00
CESS	0.00	0.00	₹0.00
Total	3,386.00	0.00	0.00



Step-9- Save- Preview- Proceed to file the same.

Step- 10 — Ack in FORM-GST-RFD-02 shall be generated - For Manual - ARN No is being generated & after filing the requisite details with the Officer - GST-RFD-02 is generated manually

FORM-GST-RFD-02 [See rules 90(1), 90(2) and 95(2)] Acknowledgment						
Your application for refund is hereby acknowledged against < Application Reference Number>						
Acknowledgement Number	-		=			
Date of Acknowledgement			=			
GSTIN/ UIN/ Temporary I	D, if app	licable	=			
Applicant's Name			=			
Form No.			=			
Form Description			=			
Jurisdiction (tick appropria	te)		=			
Centre State/		Union Ten	ritory:			
Filed by	=					
		Refund Ap	plication Details	s .		
Tax Period	_					
Date and Time of Filing						
Reason for Refund	+-					
Amount of Refund Claimed:						
	Tax	Interest	Penalty	Fees	Others	Total
Central Tax						
State /UT tax						
Integrated Tax						
Cess						
Total						

Note 1: The status of the application can be viewed by entering ARN through <Refund> Track Application Status" on the GST System Portal.

Note 2: It is a system generated acknowledgement and does not require any signature.

Step-11-Visit to the Jurisdictional Officer- Depends on Jurisdiction in which you are registered & Mentioned in the acknowledgement, with Following documentary Evidence

- Physical Acknowledgement of Form GST-RFD-02, indicating the ARN no generated on the common portal
- Physical copy of Form GST-RFD-01A, with self declaration
- Declaration that ITC is not availed on goods and services used for making 'NIL' rated supply or fully exempted supply.
- A declaration to the extent that taxpayer has not evaded taxes to the extent of Rs. 2.50 Lacs, under the GST in form of Tax Liability, Interest, penalty

General Process Flow- Manual-Unutilized ITC

Filing of FORM GSTR-RFD-01A on common Portal

Payment of Interest if any in FORM-GST-RFD-05

Final Sanction Order-Manually- Amt to be Adjusted- to be paid in GST-RFD-05- if need be. re-credit in GST-PMT-03 & intimate in GST-RFD-05

If Sanction -able Amt< Applied Amt, Notice in GST-RFD-08- Reply by applicant within 15 days in GST-RFD-09- Principle of Natural Justice- Final Order in GST-RFD-06

Take Print out of ARN generated application & file manually along with other Documents along with the Debit entry in E.C.L

> Deficiency to be communicated within 15 days in GST-RFD-03

Reply to Deficiency Memo shall be treated as fresh Application

If no fresh application Reply to Deficiency Memo shall be treated as Deficiency Memo, Order fresh Application, with to be passed in GST PMTsame ARN & debit entry 03 & re-credit the amount claimed through

within 30 days of

GST-RFD-01B

Initial scrutiny by the Proper Officer of the documents

> Issue Acknowledgement within 15 days in GST-RFD-02

Grant Refundprovisionally within 7 days in bank Account

Detailed Scrutiny shall begun, verification with GSTR-3B, Tab 6A of GSTR-1, Shipping Bill through ICEGATE, verification of Amount, adjustment of liability. Order to be passed in GST-RFD-07

Refund in case of Recipient of Deemed Exports

What is Deemed Exports

As per the Notification No- 48/2017- Central Tax, the following list of supply shall be categorised as deemed exports

- Supply of Goods by registered Person against Advance Authorisation
- Supply of Capital Goods by a registered person against Export Promotion Capital Goods

 Authorisation
- Supply of Goods by registered Person to EOU
- Supply of gold by a bank or Public Sector Undertaking specified in the notification No. 50/2017-Customs, dated the 30th June, 2017 (as amended) against Advance Authorisation

Procedure Flow

Acknowledgement by Recipient as specified as Deemed Export, that the supplies have been received /

Undertaking from recipient of Deemed Export as to no ITC is availed

Can be Availed by :-

- Recipient of deemed export supplies
- Supplier of Deemed Export Supplies, where the recipient has not availed the credit and furnishes undertaking to the effect that supplier may claim the refund.

File Form-RFD-01 on common Portal

Obtain the Acknowledgement in FORM-GST-RFD-02 specifying the ARN as generated on the common portal

Submit the Acknowledgement along with the requisite documents to your Jurisdictional Officer for the further processessing of the Refund- Manually

Step- 1- Login to GST Common Portal

Step- 2- Under Refund Tab>Select "Application for Refund" Select the Refund type: 2 Indicates Mandatory Fields Refund of Excess Balance in Electronic Cash Ledger Refund of ITC on Export of Goods & Services without Payment of Integrated Tax On account of supplies made to SEZ unit/ SEZ developer (without payment of tax) Refund on account of ITC accumulated due to Inverted Tax Structure Recipient of Deemed Exports CREATE Refund on account of Supplies to SEZ unit/ SEZ Developer (with payment of tax) Export of services with payment of tax Please select Tax period for which the application is to be filed: Tax Period 1 Please select post-registration month from the Month dropdown. Financial Year* Month * 2017-18

Step- 3- Fill RFD-01A

GST-RFD-01 A

Recipient of deemed exports

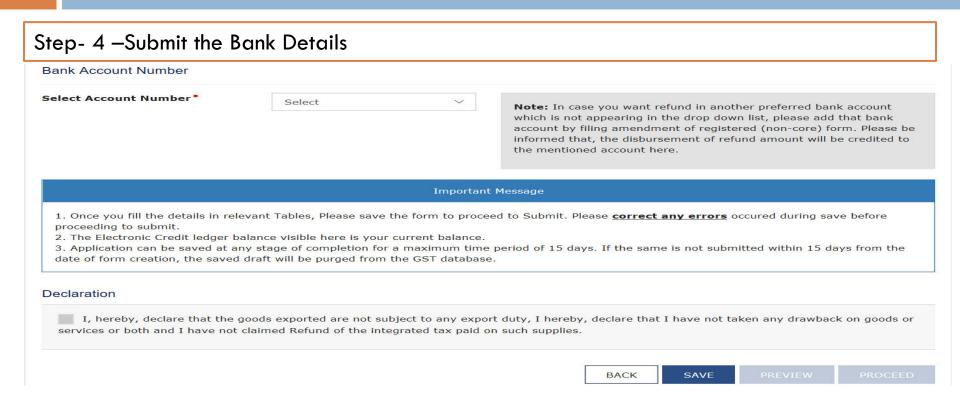
Indicates Mandatory Fields

Kindly enter the amount of Refund to be claimed in column 1 in the table below for the tax period for which refund is being claimed:

Amount Eligible for Refund (in ₹)

	Refund amount to be claimed (1) (₹) •	Balance in Electronic Credit ledger(2)(₹)	Tax Credit Availed during the period (3) (₹) •	Eligible Amount(Lowest of all) (4) (₹) •
Integrated Tax ITC	₹0.00	0.00	8,820.00	0.00
Central Tax ITC	₹0.00	0.00	7,929.00	0.00
State/UT Tax ITC	₹0.00	0.00	7,929.00	0.00
CESS ITC	₹0.00	0.00	0.00	0.00

Note: The balance in the Electronic Credit Ledger is only for 'Matched ITC'.



Step-5- Save- Preview- Proceed to file the same.

Step- 6 –Ack in FORM-GST-RFD-02 shall be generated- For Manual- ARN No is being generated & after filing the requisite details with the Officer- GST-RFD-02 is generated manually

FORM-GST-RFD-02 [See rules 90(1), 90(2) and 95(2)] Acknowledgment						
Your application for refund	l is hereby	acknowledged	against <applic< td=""><td>ation Refer</td><td>ence Number></td><td></td></applic<>	ation Refer	ence Number>	
Acknowledgement Number	-		=			
Date of Acknowledgement			=			
GSTIN/ UIN/ Temporary I	D, if appli	cable	=			
Applicant's Name			=			
Form No.			=			
Form Description			=			
Jurisdiction (tick appropria	nte)		=			
Centre State/		Union Territo	ory:			
Filed by	=					
		Refund Appli	cation Details			
Tax Period	- 1					- 1
Date and Time of Filing						
	- 1					- 1
Reason for Refund	_					
L						
Amount of Refund Claimed:						
	Tax	Interest	Penalty	Fees	Others	Total
Central Tax						
State /UT tax						
Integrated Tax						
Cess						
Total						
•						

Note 1: The status of the application can be viewed by entering ARN through <Refund> Track Application Status" on the GST System Portal.

Note 2: It is a system generated acknowledgement and does not require any signature.

Step- 7 —Visit to the Jurisdictional Officer- Depends on Jurisdiction in which you are registered & Mentioned in the acknowledgement, with Following documentary Evidence

- Physical Acknowledgement of Form GST-RFD-02, indicating the ARN no generated on the common portal
- Physical copy of Form GST-RFD-01A, with self declaration
- Form A for Intimation to of Procurement of Supplies From Registered Person
- Form B to be maintained by EOU/STBP/EHTP unit for the receipt, use and removal of goods received under deemed exports U/s 147
- A declaration to the extent that taxpayer has not evaded taxes to the extent of Rs. 2.50 Lacs, under the GST in form of Tax Liability, Interest, penalty

Refund Overview

GSTR-1- Matching Concept leaves India- export by sea or at the date it passes the frontier- or by land The date of despatch of goods by office- export by post 2 Refund of IGST paid on Export of Goods File GSTR-3B & Tab 6A of GSTR-1- Matching concept 2 Years from Receipt of Con F.E., where servi				
Refund. File GSTR-3B & Tab 6A of GSTR-1- Matching Concept Refund of IGST paid on Export of Goods Refund of IGST paid on Export of Goods File GSTR-3B & Tab 6A of GSTR-1 Matching concept File FORM-GST-RFD-01 Online & the date on which ship or aircra the date on which ship or aircra leaves India- export by sea or at the date it passes the frontier- by land The date of despatch of goods be office- export by post 2 Years from Receipt of Con F.E., where servi supply is completed prior to receipt	Sr. No.	Type of Refund	What is needed?	To be filed by
Matching concept Receipt of Con F.E., where servi File FORM-GST-RFD-01 Online & supply is completed prior to rec	1	Refund of IGST paid on Export of Goods	Refund. File GSTR-3B & Tab 6A of	the date on which ship or aircraft leaves India- export by sea or air the date it passes the frontier- export by land The date of despatch of goods by post
•	2	Refund of IGST paid on Export of Goods	Matching concept File FORM-GST-RFD-01 Online & Submit the Acknowledgment Manually	Receipt of Con F.E., where service supply is completed prior to receipt
Refund of IGST paid on Export of goods or Services to SEZ Unit or Developer Refund of IGST paid on Export of goods or Services to SEZ Unit or Developer Matching Concept. File FORM-GST-RFD-01 Online & Submit the Acknowledgment Manually to Jurisdictional Officer 2 Years from The date of payment of Taxes	3		Matching Concept. File FORM-GST- RFD-01 Online & Submit the Acknowledgment Manually to	
4 Deemed Export - Same as Above- 2 Years from Date of Filing of Returns in rele to deemed exports	4	Deemed Export	- Same as Above-	Date of Filing of Returns in relevance
Refund of Unutilized credit due to accumulation of credit used for making Zero rated Supplies -Same as Above- The end of the F.Y. in which such refund arises	5	accumulation of credit used for making	-Same as Above-	The end of the F.Y. in which such

Thank You

for your interest......

Hardik Dave

